

Thank you for downloading this language arts craft activity. By purchasing this item, you acknowledge that the template presented here is the property of Green Gardens Publishing LLC and you own a SINGLE USER license which enables you to use this with your students (teachers) or children (homeschooling parents). This template cannot be sold, shared, posted in a public place for others to access or donated.

I hand draw all my art activities and designs and the work presented here is all my original work.

If you have any concerns or questions regarding this resource, please contact me at info@phonicsgarden.com


## **Materials Needed**

- 1. scissors
- 2. glue
- 3. printable template
- 4. colors




## **Assembly Instructions**


- 1. Color the template and cut on the dotted lines.
- 2. Glue one edge and curve the ring to stick it.





3. Have fun wearing these to your finger!

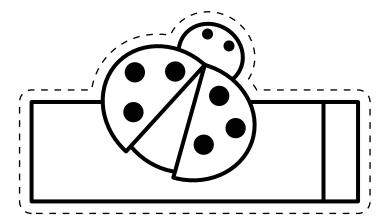















## Phonics Garden

www.PhonicsGarden.com